



International Journal of Engineering Technologies and Management Research

A knowledge Repository



STUDY AND ANALYSIS OF ENERGY BANDS WITH VARIOUS TYPES OF CRYSTAL STRUCTURES

Prof. G. R. Kumrey¹, Dr. S. K. Mahobia²

¹ Assistant Professor, Department of Electrical Engineering, Rewa Engineering College, Rewa (M.P.), INDIA

² Assistant Professor, Department of Physics, Rewa Engineering College, Rewa (M.P.), INDIA **Abstract:**

The difference between conductors, insulators and semiconductors is to plot the available energies for electrons in the materials. Instead of having discrete energies as in the case of free atoms, the available energy states form bands. Energy bands occur in solids where the discreet energy levels of the individual atoms merge into bands which contain a large number of closely spaced energy levels.

Keywords:

Band Theory, Metals, insulators, crystal structures.

Cite This Article: Prof. G. R. Kumrey, and Dr. S. K. Mahobia, "STUDY AND ANALYSIS OF ENERGY BANDS WITH VARIOUS TYPES OF CRYSTAL STRUCTURES" *International Journal of Engineering Technologies and Management Research*, Vol. 3, No. 1(2016): 5-8.

1. INTRODUCTION

In insulators the electrons in the valence band are separated by large gap from the conduction band, in conductors like metals the valence band overlaps the conduction band, and in semiconductors there is a small gap between the valence and conduction bands. A small gap, the presence of some percentage of a doping material can increase conductivity dramatically. The important parameter in the band theory is the Fermi level, the top of the available electron energy levels at low temperatures. The position of the Fermi level with the relation to the conduction band is a crucial factor in determining electrical properties.



Figure 1: Energy bands



2. ENERGY BANDS

The crystal structure of common semiconductors to illustrate the fact that most semiconductors have an ordered structure in which atoms are placed in a periodic lattice. We then consider the Kronig-Penney model. This one dimensional model illustrates how a periodic potential yields a set of energy bands and energy band gaps. It is the detailed band structure of a given material which can be directly linked to its conducting, insulating or semiconducting behavior.

3. CRYSTALS AND CRYSTAL STRUCTURES

Semiconductors are consisting of atoms which are placed in an ordered form which is called a crystal. Crystals are identified based on their lattice structure. For instance the crystal structure of silicon is like that of diamond and referred to as the diamond lattice, which are shown in figure. Each atom in the diamond lattice has a covalent bond with four adjacent atoms which together form a tetrahedron. This lattice can also be formed from two face-centered-cubic lattices which are displaced along the body diagonal of the larger cube in the figure by one quarter of that body diagonal.

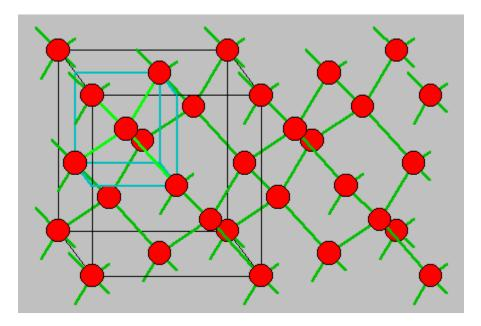
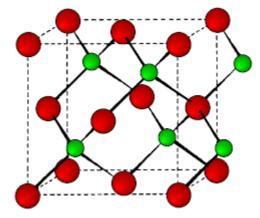
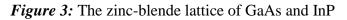


Figure 2: The diamond lattice of silicon and germanium

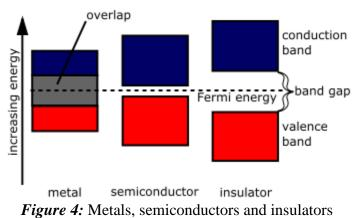
Compound semiconductors such as GaAs and InP have a lattice structure which is similar to that of diamond. However the lattice contains two different types of atoms. Each atom still has four covalent bonds, but they are bonds with atoms of the other type. This structure is referred to as the zinc-blende lattice as shown below.





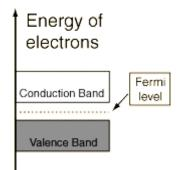
4. METALS, INSULATORS AND SEMICONDUCTORS

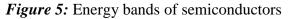
The band structure of material we still need to find out which energy levels are actually occupied and whether specific bands are empty, partially filled or completely filled.



5. ENERGY BANDS OF SEMICONDUCTORS

As semiconductors are of primary interest in this text, we now introduce a simplified energy band diagram for semiconductors and define some key parameters.





[Mahobia et. al., Vol.3 (Iss.1): January, 2016]

6. REFERENCES

- [1] Breakthroughs in Photonics 2010, IEEE photonics journal
- [2] John D Joannopoulos, Steven G Johnson, Joshua N Winn, Robert D Meade, Photonic Crystals, Molding the flow of light
- [3] E. Yablonovitch (1987), "Inhibited Spontaneous Emission in Solid-State Physics and Electronics" (PDF), Physical Review Letters 58 (20): 2059–2062
- [4] Benedetto Troia, Antonia Paolicelli, Francesco De Leonardis and Vittorio M. N. Passaro Photonic Crystals for Optical Sensing: A Review, chapter 11, Advances in Photonic Crystals, (241-295)
- [5] Vittorio M. N. Passaro, Benedetto Troia, Mario La Notte and Francesco De Leonardis, Chemical Sensors Based on Photonic Structrures, 5, Advances in Chemical Sensors, 20, January, 2012
- [6] Ramesh Garg, Analytical and Computational Methods in Electromagnetics, 2008, Artech house, inc.
- [7] Toxicological profile for ammonia published by U.S. Department of Health And Human Services Public Health Service ,Agency for Toxic Substances and Disease Registry, September 2004
- [8] Environmental health criteria for ammonia Published under the joint sponsorship of the United Nations Environment Programme, the International Labour Organisation, and the World Health Organization, 1986
- [9] P. Karasinski, C. Tyszkiewicz and R. Rogozinski, Planar Evanescent Wave Ammonia Sensor — Influence of Refractive Index Profile on Sensor Properties., Optical and Acoustical Methods in Science and Technology, acta physica polonica a, Vol. 120 (2011)
- [10] Teresa Grady, Thomas Butler, Brian D. MacCraith, Dermot Diamond and M. Anthony McKervey, Optical Sensor for Gaseous Ammonia With Tuneable Sensitivity, Analyst, August 1997, Vol. 122 (803–806)
- [11] S. Kuchyanov, P. A. Chubakov, H. Spisser and A. I. Plekhanov, Highly sensitive ammonia sensor using reflection of light at a glass photonic crystal interface.
- [12] Nebiyu A. Yebo, Sreeprasanth Pulinthanathu Sree, Elisabeth Levrau, Christophe Detavernier, Zeger Hens, Johan A. Martens and Roel Baets, Selective and reversible ammonia gas detection with nanoporous film functionalized silicon photonic micro-ring resonator., Optics express 11856, Vol. 20, No. 11, 21 May 2012
- [13] Harshada J Patil, Indumathi T.S, Preeta Sharan, Layout design of photonic crystal based liquid refractive index sensor, International Journal of Advancements in Research & Technology, Volume 4, Issue 1, January -2015.
- [14] Ashwini N, Dr.Preeta Sharan, Dr.Srinivas Talabattula, Photonic crystal based chip for detection of toxic gases in air.
- [15] S.Robinson and R. Nakkeeran, Photonic Crystal based Sensor for Sensing the Salinity of Seawater, IEEE International Conference On Advances In Engineering, Science And Management (JCAESM -2012) March 30, 31, 2012